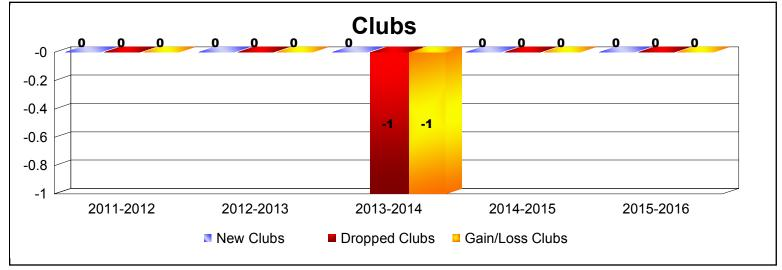
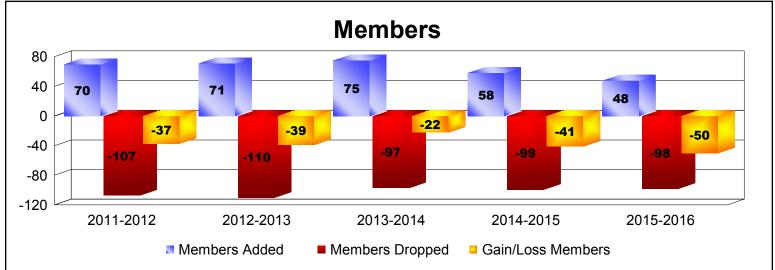
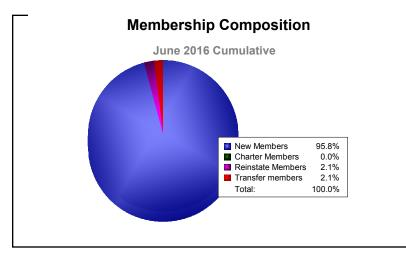
District 101 B

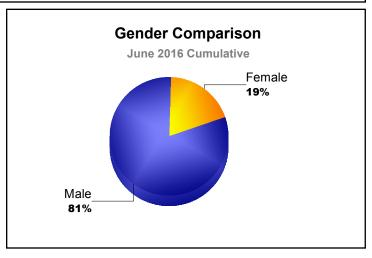
As of June 2016 Cumulative

Year	New Clubs	Dropped Clubs	Gain/ Loss Clubs	New Members	Charter Members	Reinstate Members	Transfer Members	Total Member Added	Total Members Dropped	Gain/ Loss Members
2011-2012	0	0	0	69	0	0	1	70	-107	-37
2012-2013	0	0	0	60	0	2	9	71	-110	-39
2013-2014	0	-1	-1	64	0	3	8	75	-97	-22
2014-2015	0	0	0	55	0	1	2	58	-99	-41
2015-2016	0	0	0	46	0	1	1	48	-98	-50
Average	0	0	0	59	0	1	4	64	-102	-38









MBR0065 Page 1 of 1 9/15/2016 10:46:48AM